

## **Gold Bar Police Department**

#### Monthly Report to the Community for March 2024

<ul> <li>The Month in Numbers: 3/1 to 3/28/24</li> <li>238 Incidents in the City of Gold Bar of which 148 were Officer Initiated</li> <li>541 Incidents in the Gold Bar Region of which 309 were Officer Initiated</li> <li>779 Incidents for the Month of</li> <li>27 Incidents per day on average</li> <li>These incidents are being handled by a total staff of four Deputies and a Chief in an area of over 410 sq miles.</li> </ul>		<ul> <li>Incidents in City of Gold Bar for the Month ranked by percentage: <ul> <li>88 Traffic 36 %</li> <li>24 Security Checks 10 %</li> <li>24 Suspicious Circumstance 10 %</li> <li>15 911 Calls / Hangups 6 %</li> <li>10 DV Related Incidents 4 %</li> </ul> </li> <li>Total Burglary/Theft/Prowls in the Month: <ul> <li>0 Burglaries in the City &amp; 0 in Region</li> <li>0 Thefts in the City &amp; 0 in Region</li> <li>0 Prowls in the City &amp; 0 in Region</li> </ul> </li> </ul>	
<ul> <li>Incidents in the Region of Gold Bar for the Month ranked by percentage: <ul> <li>114 Traffic 21 %</li> <li>85 Security Check 15 %</li> <li>66 Suspicious Circumstance 12 %</li> <li>39 Area Emphasis Patrols 7 %</li> </ul> </li> </ul>			
<ul> <li>31 Follow Up 5 %</li> <li>Total Assault Incidents</li> <li>3 Assaults in the City of Gold Bar</li> <li>5 Assaults in the Gold Bar Region</li> </ul>	<ul> <li>Total Traffic Enforcement</li> <li>88 Traffic City</li> <li>114 Traffic Region Total 202</li> </ul>		<ul> <li>BHC, Suicide, Death Welfare</li> <li>6 Behavioral Health</li> <li>2 Suicide Calls</li> <li>18 Welfare Checks</li> <li>1 Death Investigation</li> </ul>

#### *Highlights of the Gold Bar Police Department from this Month:*

For the month of March, the Gold Bar Police Department continues to remain focused on traffic enforcement and addressing community issues by performing high visibility patrols in known problem areas. This is reflected in this month's community report.

Gold Bar deputies initiated 88 traffic stop within the city limits of Gold Bar and 114 traffic stops in the Gold Bar Region. Additionally, Gold Bar deputies performed 149 Security Checks / Area Emphasis Patrols targeting our chronic nuisance properties or areas in the Region. Once again, I am proud to report there were no reported burglaries, thefts, or vehicle prowls either in the city limits of Gold Bar or in the Gold Bar Region.

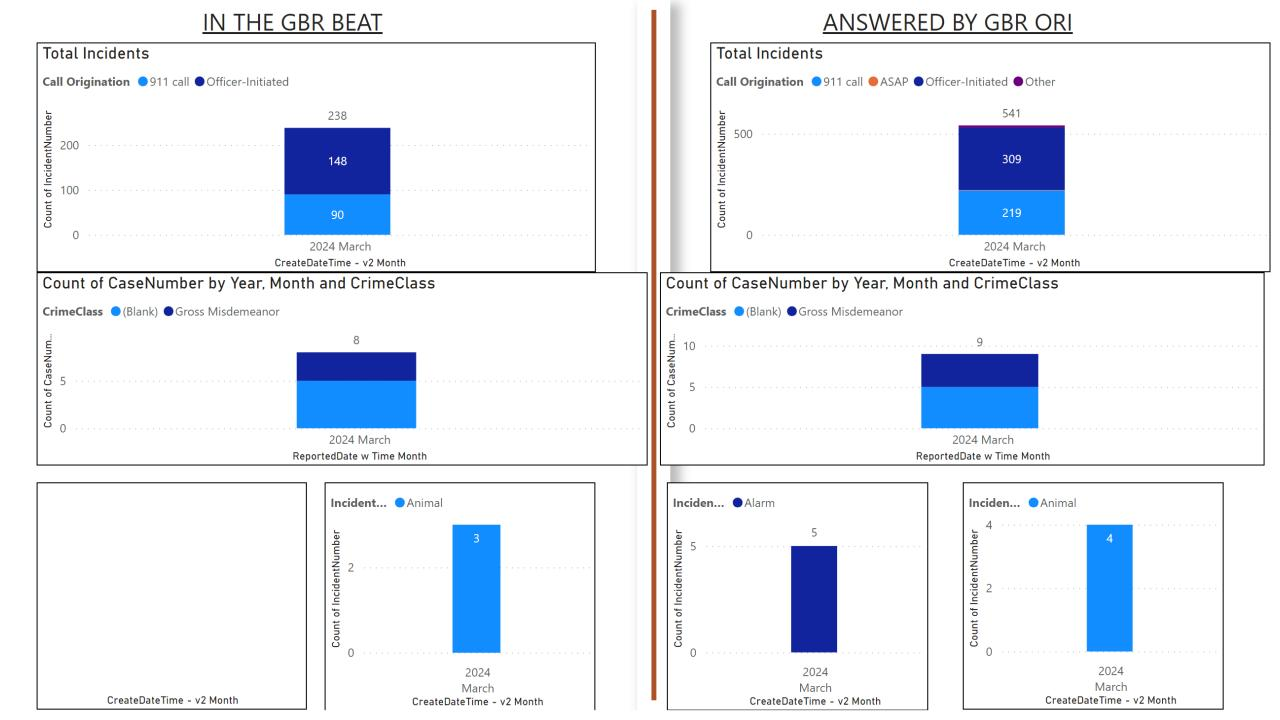
Other noteworthy incidents or events this month include:

- 1) On 3/12/24, Gold Bar deputies and I attended Washington State Trooper Gadd's service in Everett.
- 2) On 3/14/24, the Snohomish County Sheriff's Office held our 2023 Awards Ceremony in Mill Creek. Three Gold Bar deputies received awards ranging from a VFW safety award, letter of commendation, lifesaving medal, and a certificate of merit. Congratulations to Gold Bar deputies Michael Drake, Skylor Grasseth, and Joseph Gallina.
- 3) On 3/16/24, Gold Bar deputies responded to a swift water rescue or DIVE call at Eagle Falls. Tragically, the two victims were recovered the following day from the water (SO24-35121).
- 4) On 3/18/24, Gold Bar deputies assisted the Washington State Fish & Wildlife Police on a cougar attack on a dog near Mile Post 38 on State Route 2. It is believed the cougar was dispatched by WDFW PD (KK24-1639).
- 5) On 3/27/24, I joined Sultan Police Chief Craig Hess for his Coffee with the Chief event in the City of Sultan.

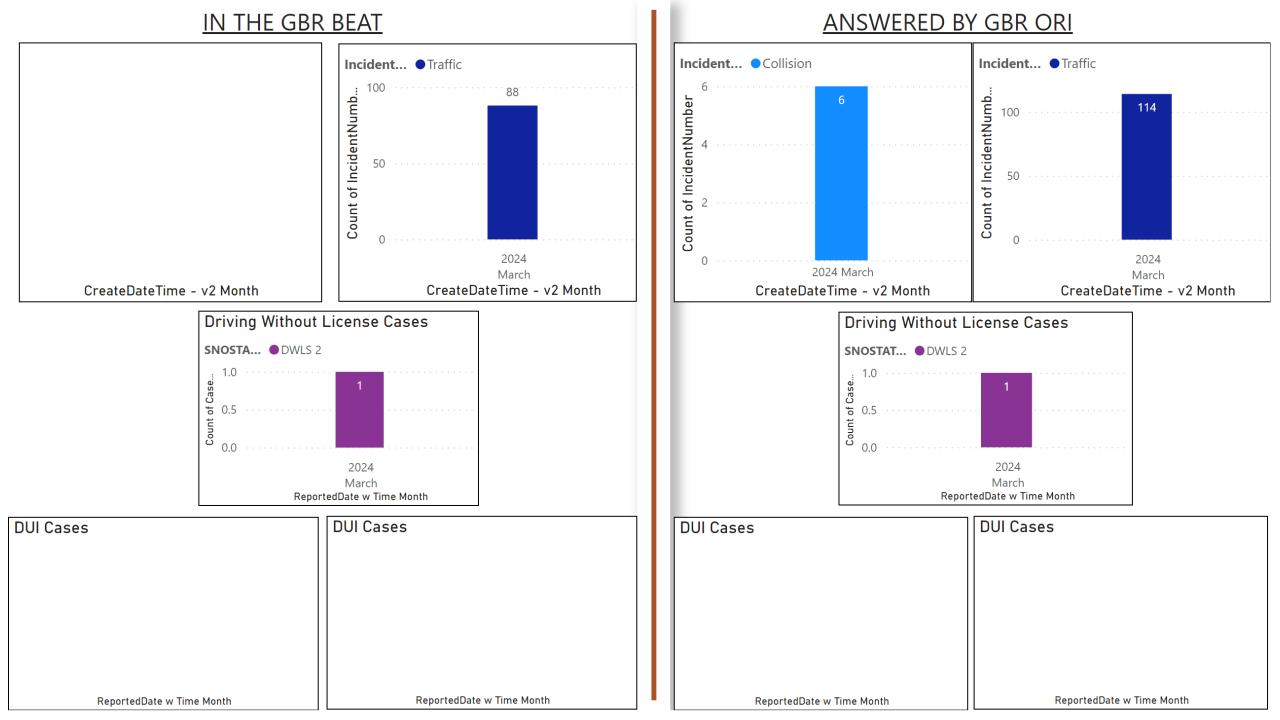



Carl Whalen #1539 Gold Bar Police Chief Snohomish County Sheriff's Office 107 5<sup>th</sup> Street Gold Bar, WA 98251 360-793-1101



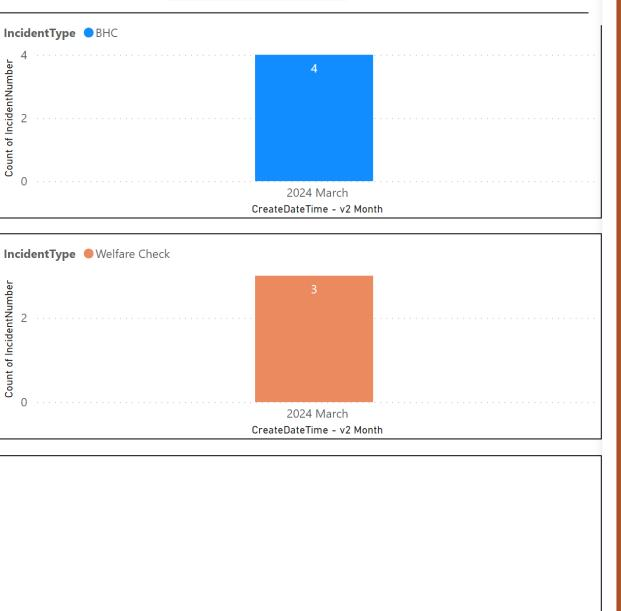


IN THE GBR BEAT	ANSWERED BY GBR ORI
Burglary no DV	Burglary Cases no DV
	Burgtary Cases no DV
ReportedDate w Time Month	ReportedDate w Time Month
Theft Cases	Theft Cases
ReportedDate w Time Month	ReportedDate w Time Month



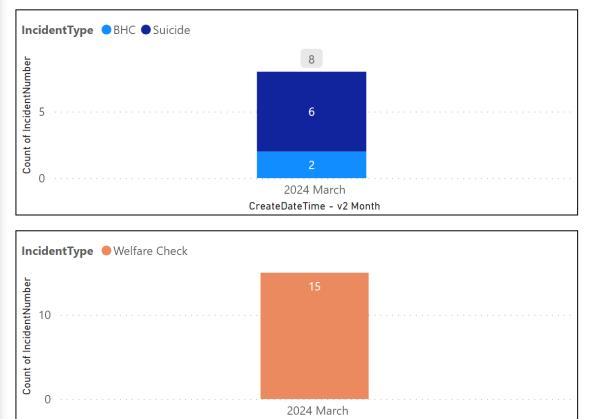


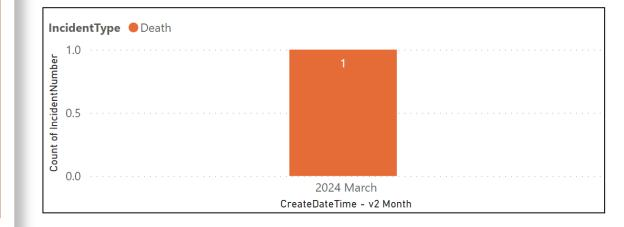
#### IN THE GBR BEAT



CreateDateTime - v2 Month

#### ANSWERED BY GBR ORI

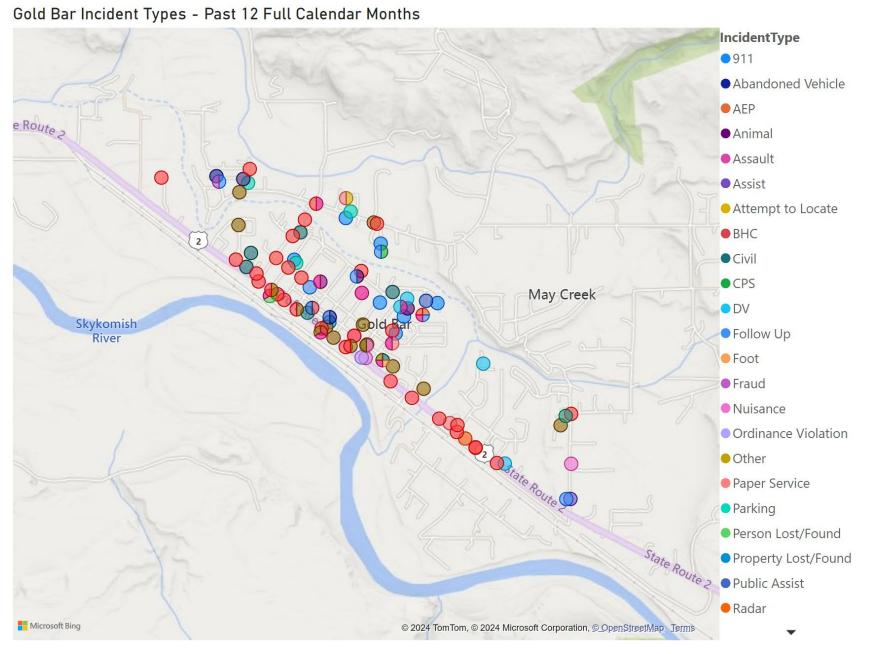




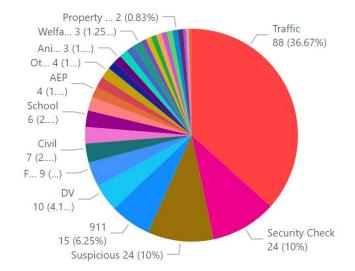
CreateDateTime - v2 Month

#### Incidents where the Beat is GBR, Regardless of ORI

NOTE: If an Incident Type is not listed, it is indicated that the incident type did not occur during a particular date range.

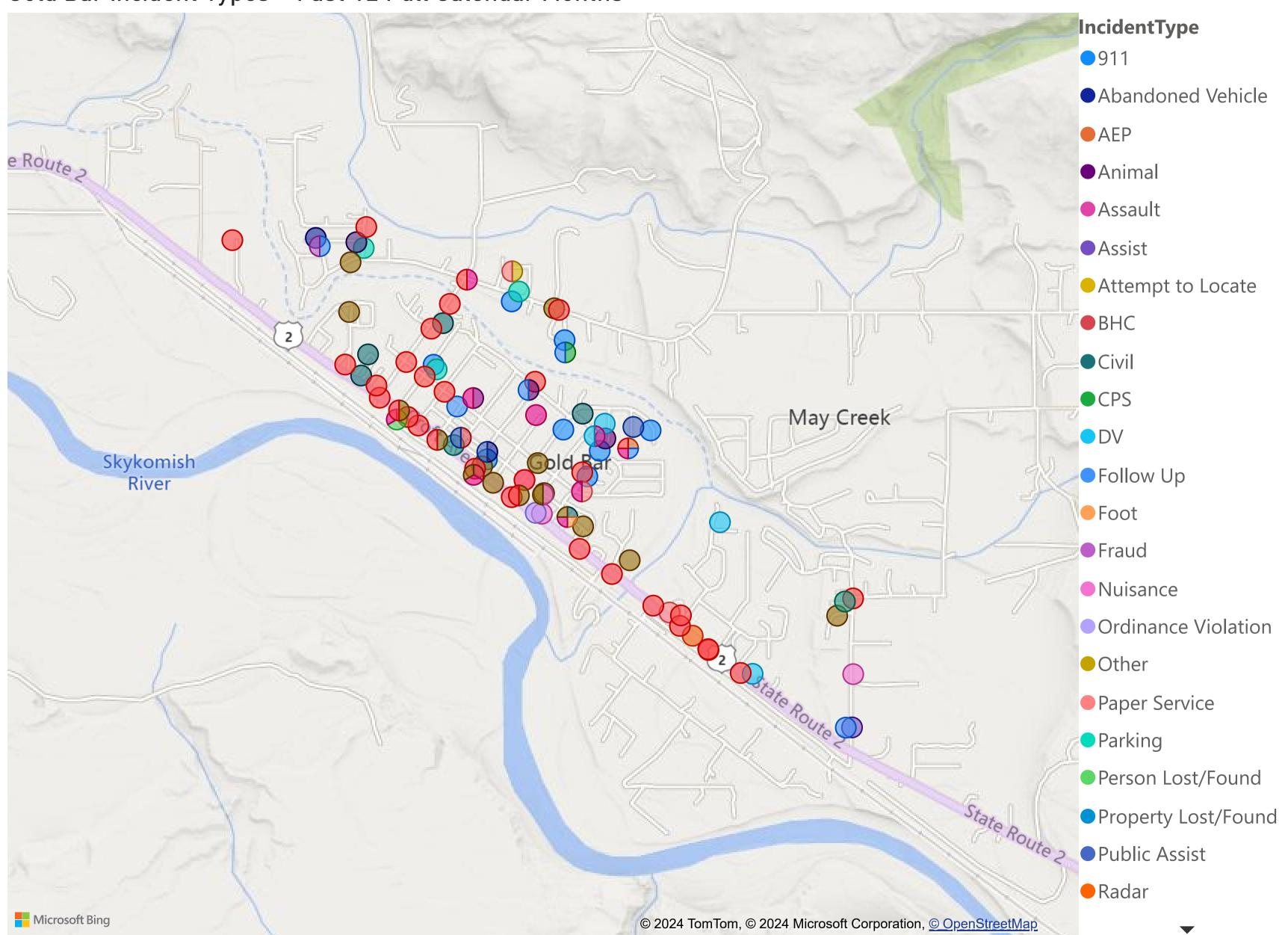


Count of IncidentNumber by IncidentType



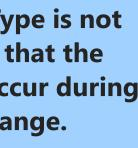
# Incidents where the Beat is GBR, Regardless of ORI

### Gold Bar Incident Types - Past 12 Full Calendar Months



**NOTE: If an Incident Type is not** listed, it is indicated that the incident type did not occur during a particular date range.

### Enlarged City Map of Calls for Service





#### Incidents where the ORI Belongs to GBR PD Regardless of Location

NOTE: If an Incident Type

is not listed, it is indicated that the incident type did

Gold Bar ORI, Previous 12 full calendar months

