

Notable Events of May 2015

- Deputy Saint-Denis has been reassigned to the Sheriff's Office Training Unit. Deputy Ron Doersch has replaced Deputy Saint-Denis. Deputy Doersch has been with the Sheriff's Office for approximately ten years. Prior to becoming a deputy sheriff, he was a deputy prosecuting attorney for Snohomish County.
- A traffic safety emphasis patrol in the Gold Bar Region yielded just a few tickets for speeding, driving without a valid license, and unsafe passing. Visible Police Presence appeared to reduce safety violations.

Gold Bar

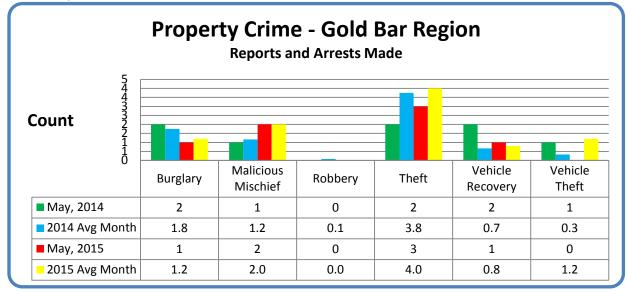
• Complaint Summary: Deputies assisted Gold Bar Animal Control with three dog related incidents, including one dog bite. Deputies assisted aid personnel with a subject who overdosed on opioids in a residence on 9th Street. The 23 year old male survived after being treated with Naloxone. Deputies responded to a report of a fight at the Gazebo near City Hall. The involved subjects denied fighting and no one was injured. Case reports: Deputies submitted case reports documenting 1 Burglary of a home while the owners were on vacation, 1 theft of bicycles, 1 theft of jewelry by an invited guest, 1 fraud, 1 shoplift, 4 vandalisms, 1 trespass, 1 civil property complaint, 2 welfare checks, 2 missing persons, 3 domestic disturbances, 1 domestic violence arrest, 1 DUI arrest, and 2 warrant arrests.

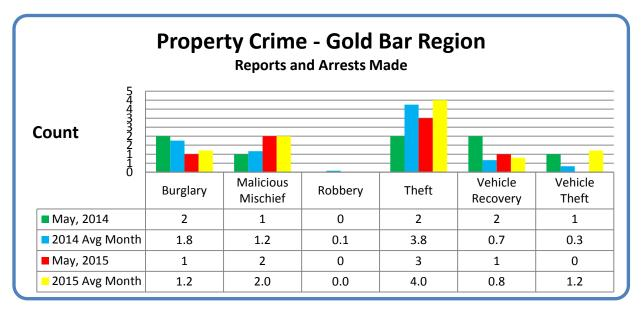
Index

• Complaint Summary: Deputies responded to the following: 1 indecent exposure complaint regarding a transient subject who said he was just adjusting his belt and did not expose himself, 7 complaints and information requests regarding another transient subject wandering into town over approximately 10 days, 1 traffic complaint about a male driving while possibly not licensed, and two self generated security checks at the school. One theft was reported to a deputy and referred to the online crime reporting system.

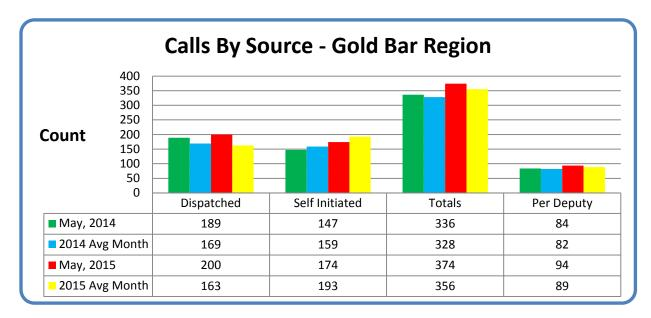
Note: The numbers above do not always match the numbers shown in the charts on the following pages, in part because the statistics below are pulled from dispatch records which do not always accurately reflect the final type for the service call. A deputy may respond to a suspicious circumstance and later change the type to theft, for example.

The following charts and tables compare calls for service in the reporting months to the same months in the previous year and provide a monthly average (Typical Month) in each category. Data displayed is for all dispatch groups provided service by the Gold Bar Region (KK) and Index (RR) police agencies. All statistics may be viewed at Gold Bar City Hall.





| Traffic Calls - Gold Bar Region All Dispositions | | | | | | |
|--|--|-----------|-----|----------------|--------------------|--------------|
| 40 35 30 25 Count 20 15 10 5 | 40 35 30 25 20 15 10 5 0 | | | | | |
| | 0 | Collision | DUI | Traffic Hazard | Traffic Problem | Traffic Stop |
| May, 2014 | | 4 | 4 | 3 | 10 | 28 |
| 2014 Avg Month | | 2.5 | 4.1 | 3.3 | 4.9 | 27.5 |
| M ay, 2015 | | 1 | 5 | 5 | 9 | 19 |
| 2015 Avg Month | | 2.4 | 2.2 | 5.6 | 4.0 | 36.0 |



Notes:Dispatched:SNOPAC or Citizen generated – dispatched calls for serviceSelf Initiated:Calls initiated by deputyPer Deputy:Total divided by number of assigned personnel (4 deputies)

Report presented by Gold Bar Chief of Police Sgt. David Casey Table and charts compiled by Volunteer Ray Coleman